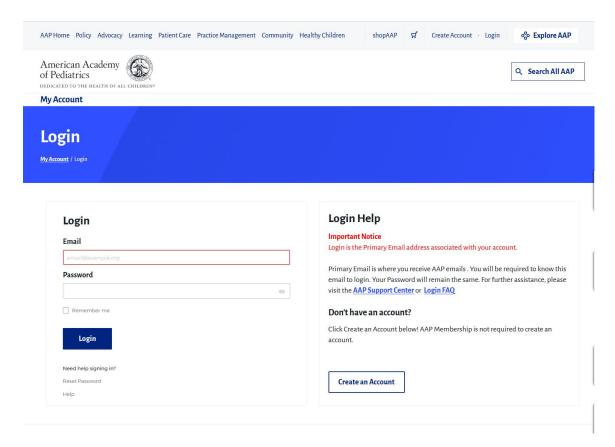
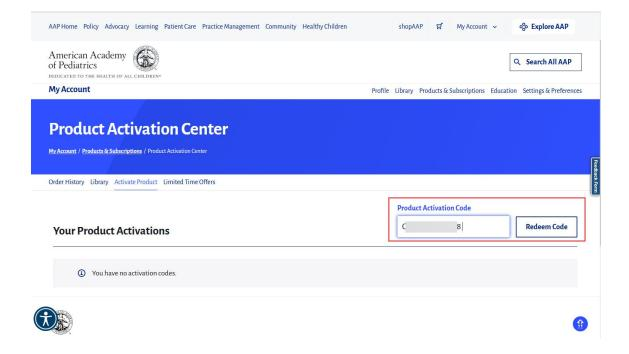
Input Activation Code

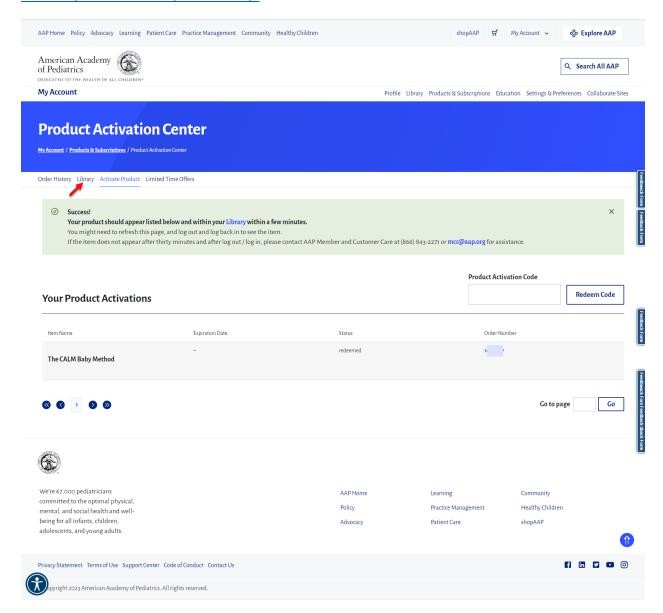
- 1. Go to https://www.aap.org/en/my-account/products-subscriptions/product-activation-center/
- 2. Log In with your AAP credentials. If you do not have an existing account, click on the link to Create an Account.



3. Enter the Activation Code in the corresponding field and click the Redeem Code button.



4. A message that says the activation was successful will appear and the item should then appear in the activated product list. To access the item, click on the Library link or visit https://www.aap.org/en/my-account/products-subscriptions/library/



If you need help inputting your activation code, please contact Member and Customer Care at 866-843-227 or email us at mcc@aap.org for further assistance.